

# System Report October - December 2017

# Mississippi Trauma Care System

Designated Trauma Care Providers
Working Together to Prevent and Treat Trauma

**Prepared for:** 

**Mississippi State Board of Health** 

**February 23, 2018** 

#### Introduction

The goal of the Mississippi Trauma Care System is to deliver the *right* patient to the *right* hospital the *first* time. Research shows that this approach decreases mortality. Trauma remains the leading cause of death for Mississippians age 1 to 44 and Mississippi ranks third in the nation for unintentional injury deaths.

Mississippi began development of a statewide trauma system in 1991. The Mississippi Legislature charged the Mississippi State Department of Health with the responsibility for oversight of trauma system development. Since that time the state has adopted a trauma care plan, established seven designated trauma regions, designated qualifying hospitals as trauma centers, maintains a trauma registry, and disbursed funding to trauma regions, trauma centers, and physicians and EMS providers.

The Mississippi Legislature passed House Bill 1405 during the 2008 Regular Session to revitalize and more fully fund the Mississippi Trauma Care System. Mississippi moved from a voluntary system with indigent reimbursement, to a mandatory system with block grant funding based on funding; the first trauma system of its type in the United States. During the 2016 Regular Session the Legislature passed Senate Bill 2362, also known as the Budget Transparency and Simplification Act. Senate Bill 2362 swept collections from fines previously directed to an account to fund the Trauma System, into the state General Fund. With SB 2362 about 35% of the Trauma System disperment originates from the MSDH State General Funding allocation.

As suggested by the Mississippi Trauma Care Task Force, this report on the Mississippi Trauma Care System will be submitted quarterly to the Mississippi State Board of Health.



#### **Trauma - Quarterly Activities**

- Registry sub-committee State-wide Meeting
  - o Registry inclusion guide for end-users
  - Validation process discussed for hospital, region & state level
  - o Burn Inclusion criteria to regions for education
  - Data points required vs. optional
- Trauma User Group state-wide meeting (contact hours awarded)
  - Report writer training for end users
- Burn Performance Improvement meeting
  - o Burn performance improvement plan approved
  - Burn performance indicators approved
  - Review of dashboard inforamtion
  - o Regions to send all burn admits to performance improvement committee
- Burn sub-committee state-wide meeting
  - Burn destination guidelines sent to MDTQA
  - Review of dashboard information
  - Review of burn logic model with group
- Trauma Functionality, Rules & Regulations State-wide Meeting
  - Initial trauma training discussed
  - o Task-force to review Trauma Funding Model
- Collaboration with IT Analyst with RFP process for trauma registry vendor

#### **Trauma Center Survey/ Education Visits:**

- Designation visit to Level II Center
- Designation visit to Level III Center
- Three (3) Education visits to Level III Centers

# **Trauma Center Designations:**

The following Level IV Trauma Centers were designated during this period:

Hancock Medical Center

#### Currently, the system is comprised of:

- Three (3) Level I Trauma Centers
  - University of Misssissippi Medical Center, Jackson
  - Regional One Medical Center, Memphis
  - University of South Alabama, Mobile
- One (1) stand-alone Tertiary Pediatric Trauma Center
  - Le Bonheur Children's Hospital, Memphis
- Three (3) Level II Trauma Centers
  - Forrest General Hospital, Hattiesburg
  - Memorial Hospital of Gulfport, Gulfport
  - North Mississippi Medical Center, Tupelo
- Sixteen (16) Level III Trauma Centers
  - Anderson Regional Medical Center, Meridian

- Baptist Memorial Hospital DeSoto, Southaven
- Baptist Memorial Hospital- Golden Triangle, Columbus
- Baptist Memorial Hospital-North Mississippi, Oxford
- Delta Regional Medical Center, Greenville
- Garden Park Medical Center, Gulfport
- Magnolia Regional Health Center, Corinth
- Merit Health Biloxi, Biloxi
- Merit Health Central, Jackson
- Merit Health River Oaks, Flowood
- Ocean Springs Hospital, Ocean Springs
- OCH Regional Medical Center, Starkville
- Rush Foundation Hospital, Meridian
- Singing River Hospital, Pascagoula
- South Central Regional Medical Center, Laurel
- Southwest Mississippi Regional Medical Center, McComb
- Sixty-three (63) Level IV Trauma Centers; and
- One Burn Center -J.M. Still at Merit Health Central

## Mississippi Trauma Advisory Committee (MTAC):

- MTAC met on November 8, 2017
  - Bureau reviewed system finances
  - o CEC update from Dr. Donald
  - Update on Trauma Registry RFP progress
  - System Performance Data presented
  - Trauma Activation criteria to advance to Board of Health in January; if approved plan for go- live date of March 1<sup>st</sup>, 2018.

# Clinical Effectiveness Committee (CEC)/ Trauma Medical Directors:

- The clinical effectiveness committee discussions included:
  - Geriatric Trauma guidelines. Does our state need to adopt specific guidelines for geriatric trauma. The PI committee has defined "geriatric" as age 65 and older.
  - The Arkansas Trauma study. Framework discussed for progression of the study.
  - Education. Training related to trauma; exploring ideas of a statewide trauma symposium.
  - Advocacy. Proposal of a "Capitol Day" during the spring State Legislative session and offer to teach the ACS "Bleeding Control" course to the state legislators.
  - National topics that include bleeding control. The American College of Surgeons, Committee on Trauma has a national campaign "Stop the Bleed". The Trauma System of Care began training police officers on tourniquet use in 2016. To date we have trained over 4000 law enforcement officers across the state. This training has proved to be successful with fifteen (15) lives saved.

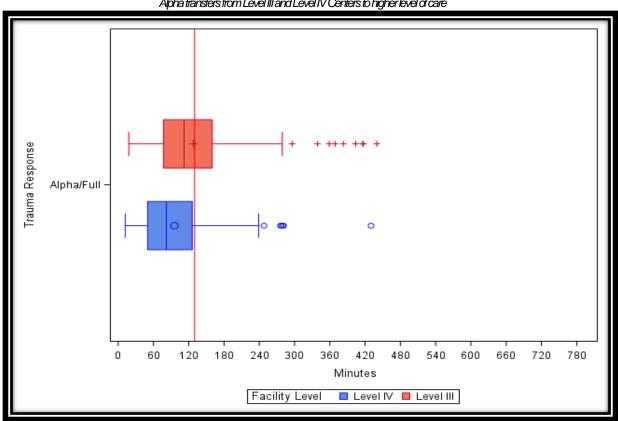
## **Trauma Performance Improvement (PI) Program:**

- The performance improvement committee is meeting on regular basis. A few of the items of discussion are as follows:
  - Approval of indicators for the statewide Performance Improvement plan
  - Discussion of transfers within the state from Level III and IV facilities.
  - Discussion of appropriateness of transfers.
  - Discussion of mortality related to trauma patients; specifically unexpected survivors and unexpected deaths.
  - Research and publications related to the trauma system of care.

Below is a snapshot of the data the PI committee is analyzing for trends related to transfers:

# Transfers (Turnaround Time in minutes) Box Plot by Trauma Response

(gcal = 130 min) N=1598 Alpha transfers from Level III and Level IV Centers to higher level of care



Source: Mississippi Trauma Registry CY2016

Data supports that the Trauma System as a whole is meeting this measure in transfers from both the Level IIIs and the Level IVs.

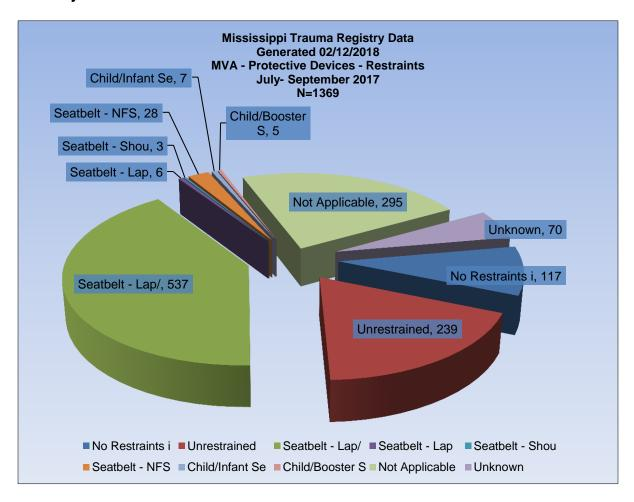
# Trauma Data: (July 2017, August 2017, September 2017)

# Injury Severity Score (ISS) Summary for Level I-III Trauma Centers

Mississippi Trauma Registry Data
Injury Severity Score Summary for Level I to Level III Hospitals
Generated 02/12/2018Arrival Dates: 07/01/2017- 09/30/2017July - September 2017 N = 3979

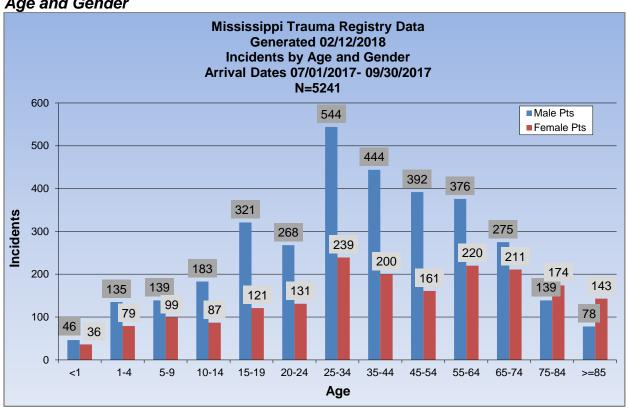
		ISS 10-	ISS 16-		Total
Facility	ISS 1-9	15	24	ISS>24	Patients
Baptist Memorial Hospital-Desoto	212	12	5	2	231
Baptist Memorial Hospital-GoldenTriangle	149	14	5	1	169
Baptist Memorial Hospital-North Miss.	123	11	3	0	137
Delta Regional Medical Center	72	8	2	0	82
Forrest General Hospital	450	51	23	8	532
Garden Park Medical Center	112	15	7	2	136
LeBonheur Children's Medical Center	136	23	18	5	183
Magnolia Region Health Center	98	18	12	4	132
Memorial Hospital at Gulfport	173	26	9	9	217
Merit Health River Oaks	17	1	0	0	18
Merit Health Biloxi	32	1	1	1	35
Merit Health Central	54	5	1	0	60
North MS Medical Center-Tupelo	273	61	26	16	376
Ocean Springs Hospital	76	12	2	0	90
Oktibbeha County Hospital	50	2	2	1	55
Regional Medical Center - North	110	24	6	2	142
Regional One Health	52	11	16	8	88
Rush Foundation Hospital	68	17	3	5	93
Singing River Hospital	98	7	4	0	109
South Central Regional Medical Center	59	16	6	2	83
Southwest Mississippi Regional Medical C	99	16	9	6	130
Univ of South Alabama Medical Center	48	14	13	17	92
University Medical Center	561	137	57	30	789
Total	3122	502	230	119	3979

#### **MVA Injuries**

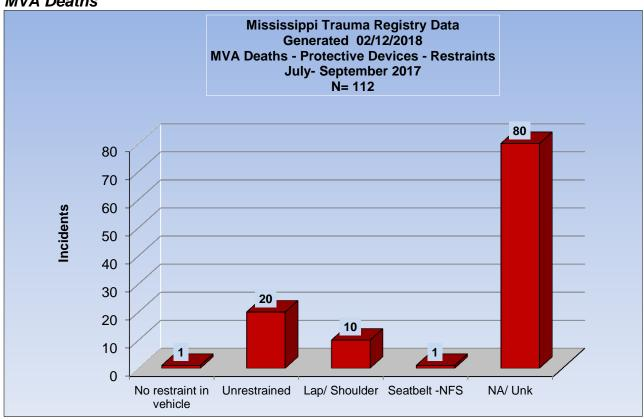


<u>Legislative Billl signed on May 9, 2017 requiring all passengers in vehicle to wear</u> seatbelts.

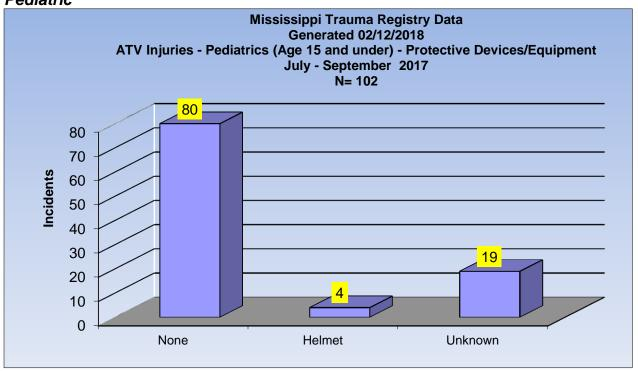
Age and Gender



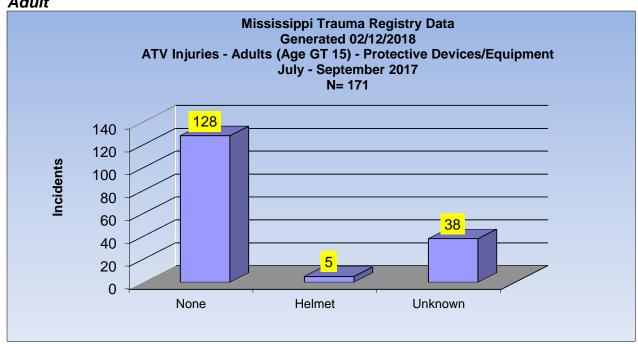
#### **MVA Deaths**



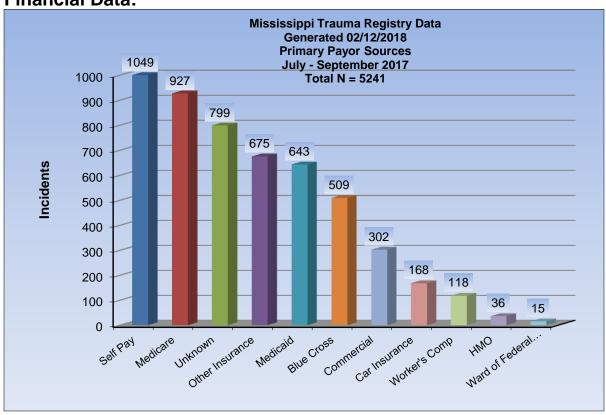
#### ATV Injuries (Protective Devices) Pediatric



#### ATV Injuries (Protective Devices) Adult



# **Financial Data:**



## **Trauma Care Trust Fund:**

	October	November	December	Total
Auto Privilege & Tag Fees	1,155,138	1,424,676	872,954	3,452,778
Interest Income	5,011	9,725	10,252	24,988
License, Fees and Permits	103,386	119,263	102,898	325,547
				3,803,314