

System Report

March 1, 2014 - May 31, 2014

Data Period – First Quarter 2014 (January-February-March)

Mississippi Trauma Care System

Designated Trauma Care Providers
Working Together to Prevent and Treat Trauma

Prepared for:

Mississippi State Board of Health

May 27, 2014

Introduction

The goal of the Mississippi Trauma Care System is to deliver the *right* patient to the *right* hospital the *first* time. Research shows that this approach decreases mortality. Trauma remains the leading cause of death for Mississippians age 1 to 44 and Mississippi ranks third in the nation for unintentional injury deaths.

Mississippi began development of a statewide trauma system in 1991. The Mississippi Legislature charged the Mississippi State Department of Health with the responsibility for oversight of trauma system development. Since that time the state has adopted a trauma care plan, established seven designated trauma regions, designated qualifying hospitals as trauma centers, maintains a trauma registry, and disbursed funding to trauma regions, trauma centers, and physicians.

The Mississippi Legislature passed House Bill 1405 during the 2007 Regular Session to revitalize and more fully fund the Mississippi Trauma Care System. Mississippi moved from a voluntary system with indigent reimbursement, to a mandatory system with block grant funding based on participation; the first trauma system of its type in the United States. As suggested by the Mississippi Trauma Care Task Force, this report on the Mississippi Trauma Care System will be submitted quarterly to the Mississippi State Board of Health.



Quarterly Activities

Trauma Registry:

Collector CV4 and ReportWriter Webinar Training

May 7-9, 2014

| | May 7-9, 2014 | | | | | | | | |
|----|---------------|------------|-----------|---|--|--|--|--|--|
| | Last | | | | | | | | |
| Ct | Name | First Name | Region | Facility | | | | | |
| 1 | Windham | Teresa | Delta | Baptist Memorial Hospital - Desoto | | | | | |
| 2 | Boulware | Deborah | North | Baptist Memorial Hospital - Golden Triangle | | | | | |
| 3 | Smith | Barbara | Central | Central MS Medical Center | | | | | |
| 4 | Adams | Kim | Central | Claiborne County Hospital | | | | | |
| 5 | Basye | Janet | Southeast | Forrest General Hospital | | | | | |
| 6 | Davenport | Jessica | Southeast | Forrest General Hospital | | | | | |
| 7 | McCullum | Monica | Southeast | Forrest General Hospital | | | | | |
| 8 | Nunnally | Melanie | Southeast | Forrest General Hospital | | | | | |
| 9 | Scott | Brandi | Southeast | Forrest General Hospital | | | | | |
| 10 | Davis | Betty | Coastal | Garden Park Medical Center | | | | | |
| 11 | Rowe | Geri | Central | J.M. Still Burn Center | | | | | |
| 12 | O'Quinn | Linda | Central | Jefferson County Hospital | | | | | |
| 13 | Magee | Patricia | Southeast | Jefferson Davis Community Hospital | | | | | |
| 14 | Palmer | Anna | North | Magnolia Regional Health Center | | | | | |
| 15 | Gullett | Bethany | Delta | Methodist Hospital - Olive Branch | | | | | |
| 16 | Johnson | Virginia | Delta | Northwest MS Regional Center | | | | | |
| 17 | Fejka | Deven | Southeast | Pearl River County Hospital | | | | | |
| 18 | Brewer | Celeste | Southeast | Perry County General Hospital | | | | | |
| | | | East | | | | | | |
| 19 | Ables | Kelsi | Central | Pioneer Hospital - Newton | | | | | |
| 20 | Cowart | Amie | Delta | Regional Medical Center - Memphis | | | | | |
| 21 | Harper | Rosalind | Delta | Regional Medical Center - Memphis | | | | | |
| | | Margaret | | | | | | | |
| 22 | Headin | Denise | Delta | Regional Medical Center - Memphis | | | | | |
| 23 | Maestri | Karen | Delta | Regional Medical Center - Memphis | | | | | |
| 24 | Wilks | Tammy | Delta | Regional Medical Center - Memphis | | | | | |
| 25 | Williams | Tammi | Delta | Regional Medical Center - Memphis | | | | | |
| 26 | Miller | Carol | Central | River Oaks Hospital | | | | | |
| 27 | Smalley | Gloria | Southeast | SE Trauma Care Region | | | | | |
| 28 | Ray | Denise | Central | Simpson General Hospital | | | | | |
| 29 | Brown | Cindy | Coastal | Singing River Health System | | | | | |
| 30 | Smith | Michelle | Delta | South Sunflower Co. Hospital | | | | | |
| 31 | Sparks | Holly | Delta | South Sunflower Co. Hospital | | | | | |
| 32 | Brock | Marjolyn | Central | University of MS Medical Center | | | | | |
| 33 | Jones | Candance | Central | University of MS Medical Center | | | | | |
| 34 | Hoffman | Cynthia | Coastal | University of South Alabama | | | | | |
| 35 | Wilson | Lisa N. | Coastal | University of South Alabama | | | | | |
| 36 | Russ | Tonda | Southeast | Wayne General Hospital | | | | | |

Trauma Registry Users' Group April 23, 2014

| Ct | Last Name | First Name | Region | Facility | Total |
|----|-------------------------|---------------|-----------|--|-------|
| 1 | Lafayette | Mindy | Delta | Baptist Memorial Hospital - Desoto | 1 |
| 2 | Richards | Ben | Central | Central Mississipi Medical Center | 1 |
| 3 | Smith | Barbara | Central | Central Mississipi Medical Center | 1 |
| 4 | Calhoun | Jon | Southeast | Covington County Hospital | 1 |
| 5 | Holmes | Amy | Delta | Delta Regional Medical Center | 1 |
| 6 | McCullum | Monica | Southeast | Forrest General Hospital | 1 |
| 7 | Sanderson | Belinda | North | Gilmore Memorial Regional Medical Ctr | 1 |
| 8 | Rowe | Geri | Central | J.M. Still Burn Center | 1 |
| 9 | Westberry | Stacey | Central | J.M. Still Burn Center | 1 |
| 10 | Oquinn | Linda | Central | Jefferson County | 1 |
| 11 | Berrie | Kathleen | Delta | Le Bonheur Children's Hospital | 1 |
| 12 | Hall | Angie | Central | Madison River Oaks | 1 |
| 13 | Mathis | Sandra | Coastal | Memorial Hospital Gulfport | 1 |
| 14 | Coleman | Debbie | Central | Montfort Jones Memorial Hospital | 1 |
| 15 | Rucker | Tony | Central | Montfort Jones Memorial Hospital | 1 |
| 16 | Johnson | Virginia | Delta | Northwest Ms Regional Medical Ctr. | 1 |
| 17 | Alliston | Beth | Central | River Oaks Hospital | 1 |
| 18 | Foley | Renea | Central | River Region Health System | 1 |
| 19 | Knight | Bobbie | Southeast | South Central Regional Medical Ctr. | 1 |
| 20 | Smalley | Gloria | Southeast | Southeast Trauma Care Region | 1 |
| 21 | Graves | Pam | Central | St.Dominic Hospital | 1 |
| 22 | Benton | Kathy | Central | UMC | 1 |
| 23 | Guthrie | Aleta | Central | UMC | 1 |
| 24 | McChriston- Williams | Rosalind | Central | University Hospital & Clinics - Holmes Co | 1 |
| 25 | Fulcher | Kristi | Central | Winston Medical Center | 1 |
| | Total | | | | 25 |

Trauma Center Education Visits:

April 15, 2014 OCH Regional Medical Center, Starkville

April 22, 2014 Baptist Memorial Hospital-North Mississippi, Oxford

Trauma Center Inspections:

April 29, 2014 J.M Still Burn Center, CMMC, Jackson

May 5, 2014 Biloxi Regional Medical Center – Level III Trauma Center

Trauma Center Designations:

The following Level IV Trauma Centers were designated during this period:

- Alliance Healthcare System, Holly Springs
- Bolivar Medical Center, Cleveland
- Covington County Hospital, Collins
- Greene County Hospital, Leakesville
- Lawrence County Hospital, Monticello
- Sharkey-Issaquena Community Hospital, Rolling Fork
- Tippah County Health Services, Ripley
- Wesley Medical Center, Hattiesburg

Currently, the system is comprised of:

- Three Level I Trauma Centers (UMMC, Jackson; Regional Medical Center, Memphis; University of South Alabama, Mobile);
- One stand-alone Tertiary Pediatric Trauma Center (Le Bonheur Children's Hospital, Memphis);
- Four Level II Trauma Centers (North Mississippi Medical Center, Tupelo; Forrest General Hospital, Hattiesburg; Memorial Hospital of Gulfport, Gulfport; Singing River Hospital, Pascagoula);
- Fifteen Level III Trauma Centers;
- Sixty two Level IV Trauma Centers; and
- One Burn Center (J.M Still @ Central Mississippi Medical Center).

Mississippi Trauma Advisory Committee (MTAC) Activities:

MTAC held its quarterly meeting on April 17, 2014. The committee passed the following:

- No regulation changes until the new ACS Optimal Resource Guide ("Orange Book") is released.
- Upon the recommendation of the Finance Task Force and the MHA Systems-of-Care Committee, no changes to the TCTF Distribution Model are recommended.
- The 2013 State Trauma Plan and the seven Region Trauma Plans are also posted on the department's Trauma website.

The next meeting of MTAC is scheduled for July 17, 2014.

Trauma Data:

Injury Severity Score (ISS) Summary for Level I-III Trauma Centers

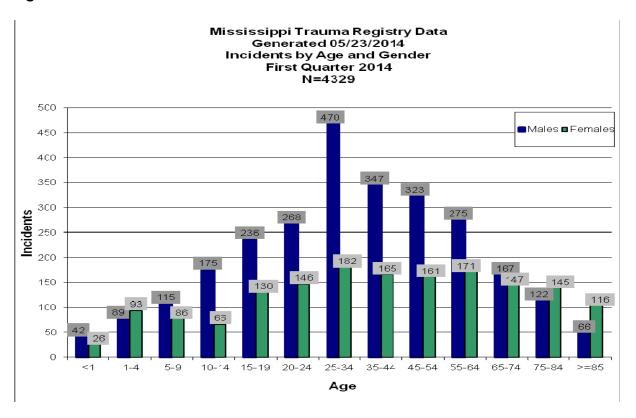
Mississippi Trauma Registry Data Injury Severity Score Summary for Level I to Level III Hospitals Generated 05/23/2014 First Quarter 2014

N = 3417

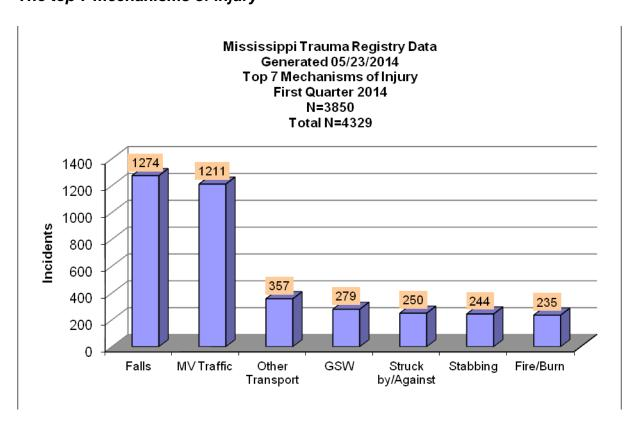
| | ISS 1- | ISS 10- | ISS 16- | | ISS | Total |
|---|--------|---------|---------|--------|-----------|----------|
| Facility | 9 | 15 | 24 | ISS>24 | NotValued | Patients |
| Anderson Regional Medical Center-North | 68 | 19 | 9 | 7 | 0 | 103 |
| Baptist Memorial Hospital-Desoto | 171 | 7 | 2 | 4 | 0 | 184 |
| Baptist Memorial Hospital-GoldenTriangle | 108 | 9 | 2 | 3 | 0 | 122 |
| Baptist Memorial Hospital-North Miss. | 66 | 12 | 0 | 4 | 0 | 82 |
| Biloxi Regional Medical Center | 78 | 7 | 0 | 1 | 0 | 86 |
| Central MS Medical Center | 31 | 1 | 0 | 0 | 0 | 32 |
| Delta Regional Medical Center | 65 | 4 | 2 | 0 | 0 | 71 |
| Forrest General Hospital | 415 | 53 | 39 | 5 | 0 | 512 |
| Garden Park Medical Center | 49 | 3 | 2 | 0 | 0 | 54 |
| LeBonheur Children's Medical Center | 134 | 16 | 9 | 6 | 0 | 165 |
| Magnolia Hospital | 87 | 9 | 3 | 1 | 1 | 101 |
| Memorial Hospital at Gulfport | 129 | 29 | 9 | 4 | 0 | 171 |
| North MS Medical Center-Tupelo | 243 | 36 | 7 | 7 | 0 | 293 |
| Ocean Springs Hospital | 40 | 7 | 3 | 0 | 0 | 50 |
| Oktibbeha County Hospital | 44 | 5 | 0 | 0 | 0 | 49 |
| Regional Medical Center at Memphis | 89 | 16 | 21 | 23 | 0 | 149 |
| River Oaks Hospital, Inc. | 32 | 4 | 0 | 0 | 0 | 36 |
| Rush Foundation Hospital | 51 | 21 | 9 | 2 | 0 | 83 |
| Singing River Hospital | 64 | 9 | 5 | 4 | 0 | 82 |
| South Central Regional Medical Center | 82 | 11 | 5 | 2 | 0 | 100 |
| Southwest Mississippi Regional Medical Center | 126 | 15 | 2 | 4 | 0 | 147 |
| University of South Alabama Medical Center | 35 | 8 | 6 | 3 | 0 | 52 |
| University Medical Center | 472 | 107 | 69 | 45 | 0 | 693 |
| Total | 2679 | 408 | 204 | 125 | 1 | 3417* |

^{*}Does not include 912 patients treated at Level IV Trauma Centers.

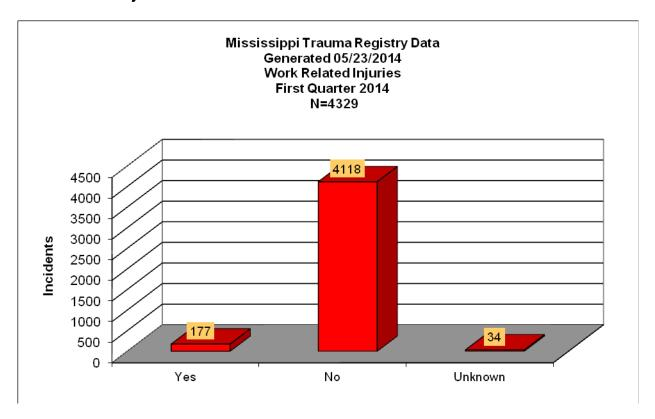
Age and Gender



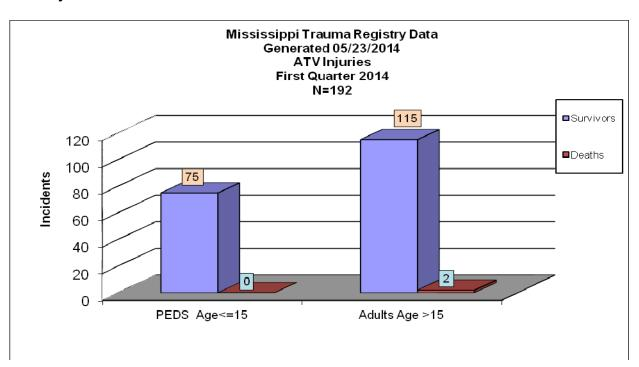
The top 7 mechanisms of injury



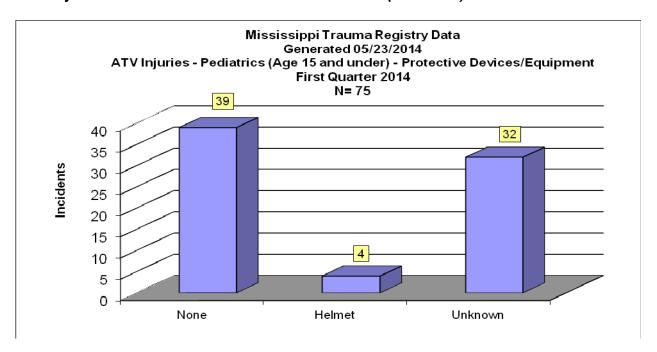
Work related injuries



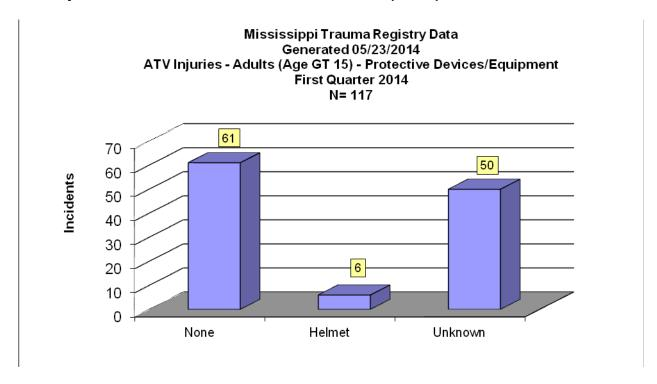
ATV Injuries and Deaths



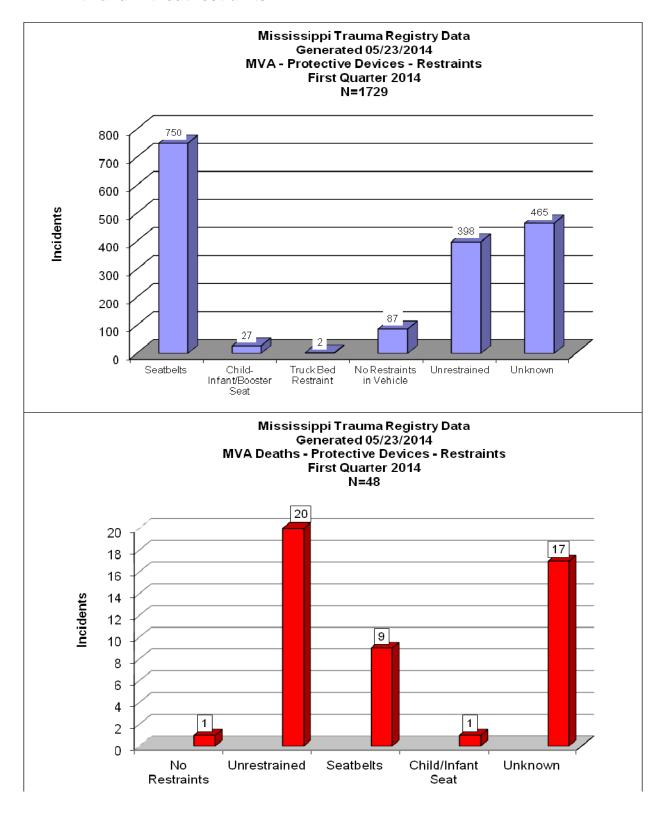
ATV Injuries and Deaths with Protective Devices (Pediatric)



ATV Injuries and Deaths with Protective Devices (Adult)



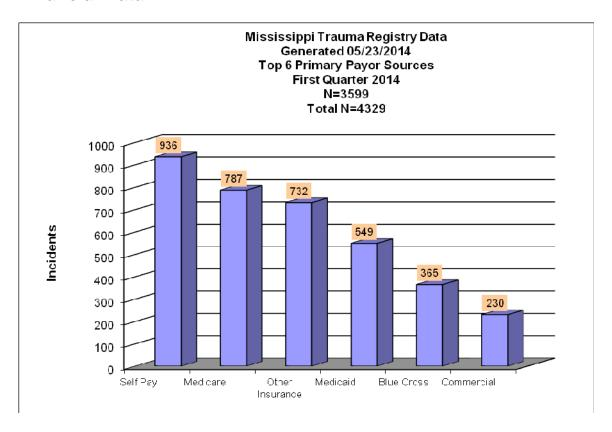
MVA with and without restraints



Trauma Performance Improvement (PI) Program:

- The Trauma PI sub-committee met on May 21, 2014. The subcommittee discussed recurring findings from Trauma center inspection reports, and requested additional reports on the following:
 - Surgeon response to Alpha activations,
 - Downgrading of Alpha alerts,
 - Admission of trauma patients to non-trauma/non-surgical services,
 - o Physician call at multiple hospitals, and
 - o PI process (chart review, loop closure).
- The sub-committee also requested additional reports on weighted mortality and the transfer rate over the life of the system.
- The next meeting is scheduled for August 2014 (not a public meeting).

Financial Data:



Trauma Care Trust Fund:

Fund Total – February 28, 2014

\$ 5,451,123

| Month | Moving Violations | Interest | Tag Fee | ATV/ Motorcycle Fee | Play or Pay/ Other | Total Collected |
|-------|----------------------|-----------|-------------|------------------------|-----------------------|--------------------|
| March | \$753,441 | \$1,656 | \$795,048 | \$64,031 | | \$1,614,176 |
| April | 672,398 | 1,517 | 1,008,816 | 91,777 | | 1,774,508 |
| Мау | 741,150 | No Report | 1,197,432 | No Report | | 1,938,582 |
| Total | \$2,166,989 | \$3,173 | \$3,001,296 | \$155,808 | | \$5,327,266 |

Fund Sub-total – May 31, 2014 \$ 10,778,389

Spring 2014 (June 2014) TCTF Distribution -\$ 7,500,000

FY2015/1 Department Administrative Funds -\$ 500,000

FY2015/1 Region Administrative Funds - \$ 830,000

Obligated for Fall 2014 TCTF Distribution \$ 1,948,389