LEE COUNTY WEEKLY COVID-19 SNAPSHOT

WEEK ENDING NOVEMBER 13, 2021

Total Cases	Total Deaths	Total Incidence (cases per 100,000)	*For the current COVID-19 County-Level of Community Transmission, see below
16,003	239	18731.0	

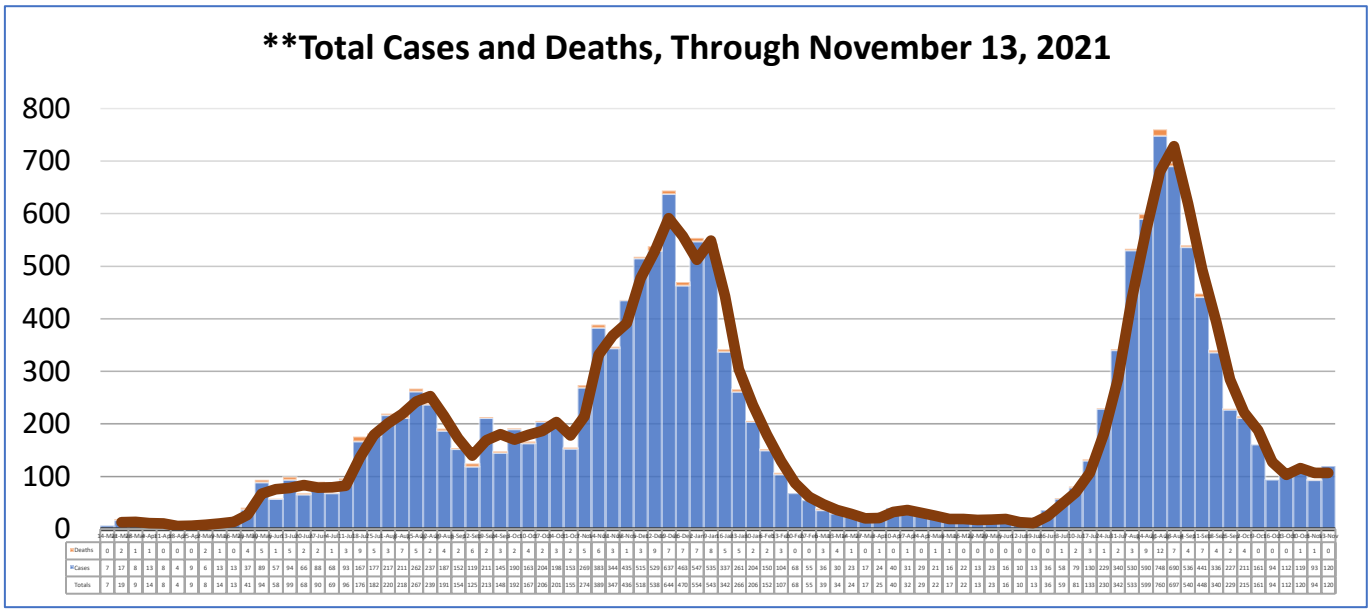

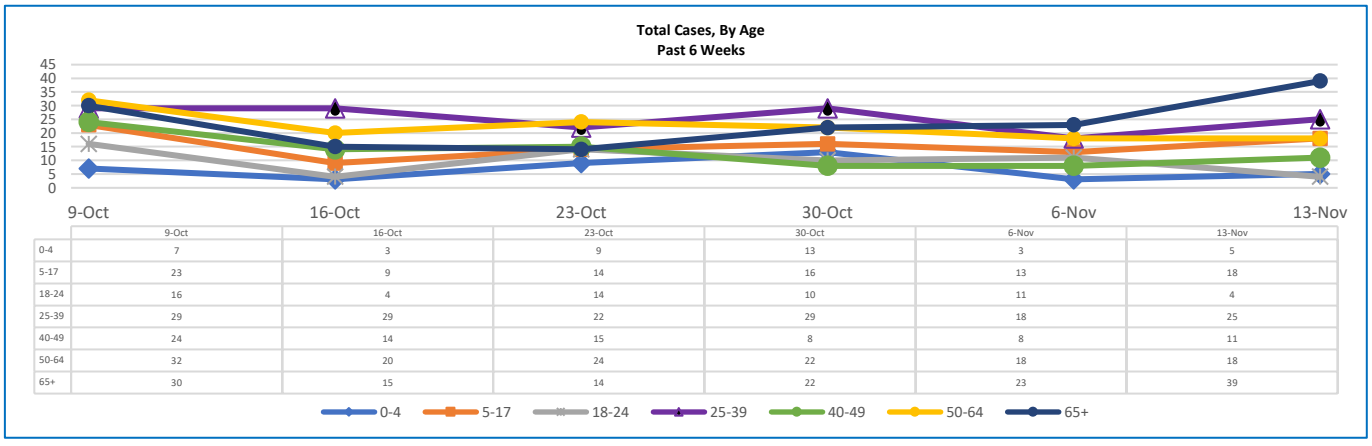

	9-Oct	16-Oct	23-Oct	30-Oct	6-Nov	13-Nov
0-4	7	3	9	13	3	5
5-17	23	9	14	16	13	18
18-24	16	4	14	10	11	4
25-39	29	29	22	29	18	25
40-49	24	14	15	8	8	11
50-64	32	20	24	22	18	18
65+	30	15	14	22	23	39

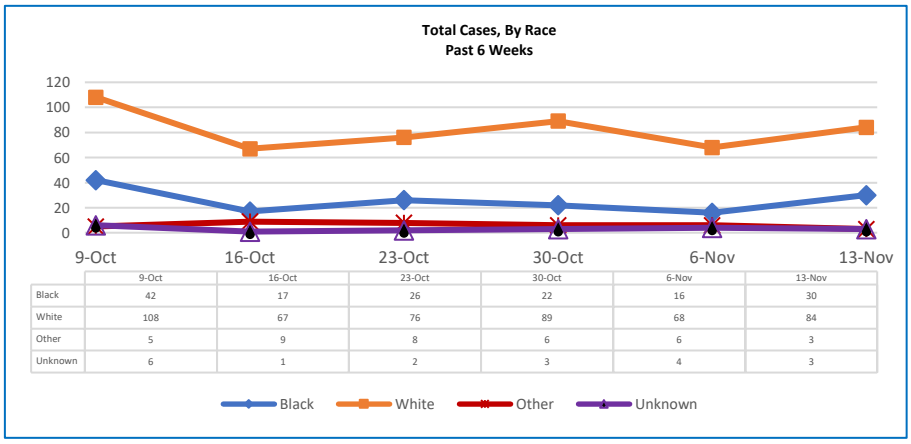

	9-Oct	16-Oct	23-Oct	30-Oct	6-Nov	13-Nov
Black	42	17	26	22	16	30
White	108	67	76	89	68	84
Other	5	9	8	6	6	3
Unknown	6	1	2	3	4	3

11/7/2021 – 11/13/2021	
# Cases via Suspected Community Transmission	107
# Cases via Outbreaks	13

Outbreak Explanation

During the week of 11/7-11/13, there were 13 cases/patients associated with an outbreak at a Long-Term Care Facility (LTCF).

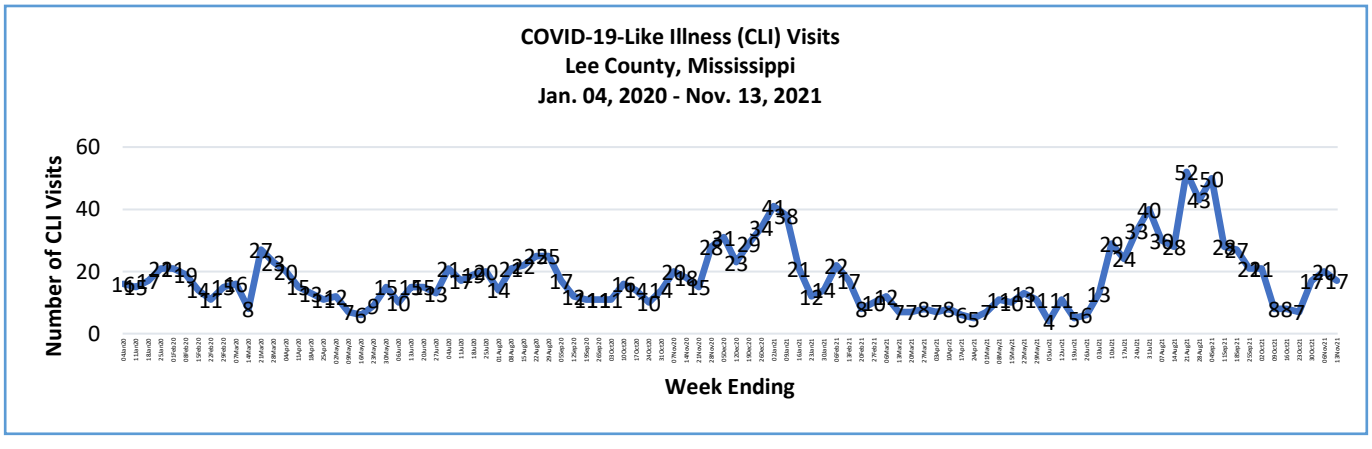

*Website Link for current COVID-19 County-Level of Community Transmission: https://covid.cdc.gov/covid-data-tracker/#county-view