Bolivar County Weekly COVID-19 Snapshot

Week Ending September 25, 2021

Total Cases	Total Deaths	Total Incidence (cases per 100,000)	*Test Positivity Rate
6129	145	20011.1	8.9% (9/8-9/21)

**Total Cases and Deaths, Through September 25, 2021

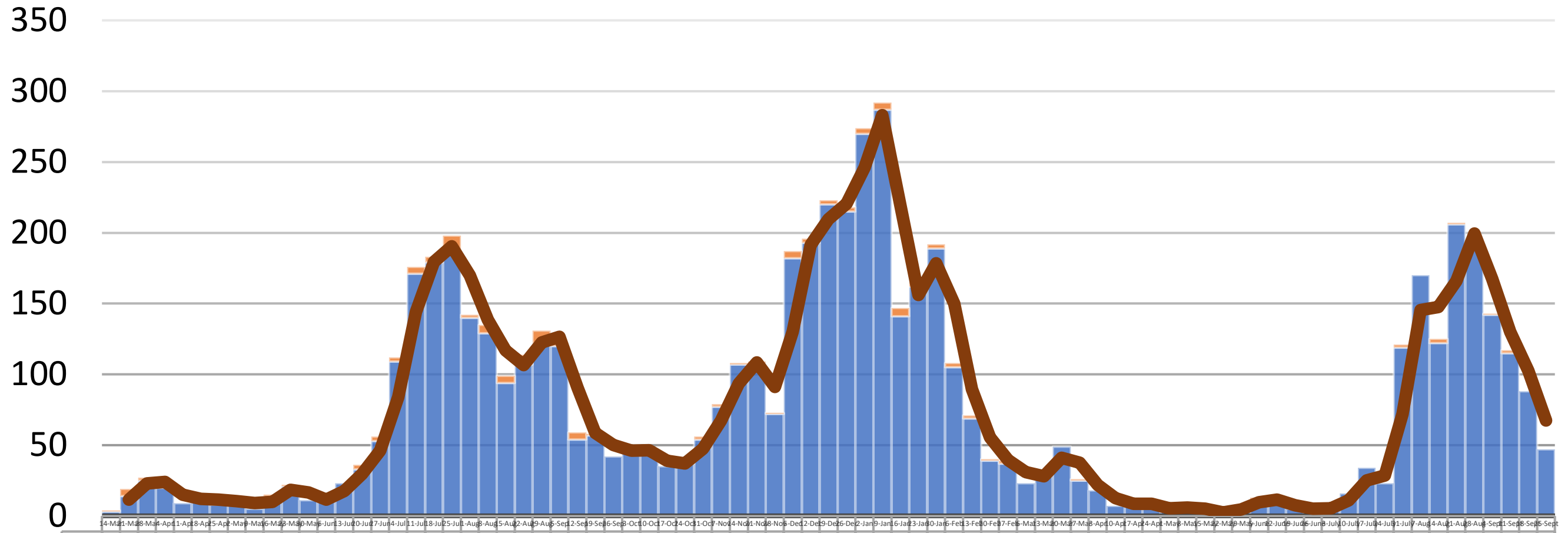

	14-Mar	21-Mar	28-Mar	4-Apr	11-Apr	18-Apr	25-Apr	2-May	9-May	16-May	23-May	30-May	6-Jun	13-Jun	20-Jun	27-Jun	4-Jul	11-Jul	18-Jul	25-Jul	1-Aug
Deaths	1	5	2	1	0	0	0	1	0	2	1	0	1	0	3	3	3	5	4	10	2
Cases	3	14	25	20	9	15	8	12	5	13	21	11	11	23	33	53	109	171	179	188	140
Totals	4	19	27	21	9	15	8	13	5	15	22	11	12	23	36	56	112	176	183	198	142

	8-Aug	15-Aug	22-Aug	29-Aug	5-Sep	12-Sep	19-Sep	26-Sep	3-Oct	10-Oct	17-Oct	24-Oct	31-Oct	7-Nov	14-Nov	21-Nov	28-Nov	5-Dec	12-Dec	19-Dec
Deaths	6	5	7	9	2	5	1	0	2	0	0	2	2	2	1	1	1	5	3	3
Cases	129	94	107	122	120	54	57	42	48	43	35	37	54	77	107	108	72	182	193	220
Totals	135	99	114	131	122	59	58	42	50	43	35	39	56	79	108	109	73	187	196	223

	26-Dec	2-Jan	9-Jan	16-Jan	23-Jan	30-Jan	6-Feb	13-Feb	20-Feb	27-Feb	6-Mar	13-Mar	20-Mar	27-Mar	3-Apr	10-Apr	17-Apr	24-Apr	1-May	8-May	15-May
Deaths	3	4	5	6	3	3	3	2	1	2	0	0	0	1	0	0	1	0	0	0	0
Cases	215	270	287	141	162	189	105	69	39	37	23	33	49	25	18	7	9	7	4	8	2
Totals	218	274	292	147	165	192	108	71	40	39	23	33	49	26	18	7	10	7	4	8	2

	22-May	29-May	5-June	12-June	19-June	26-June	3-July	10-July	17-July	24-July	31-July	7-Aug	14-Aug	21-Aug	28-Aug	4-Sept	11-Sept	18-Sept	25-Sept
Deaths	0	0	1	0	0	0	0	0	0	0	2	0	3	1	0	1	2	0	0
Cases	3	6	12	10	5	5	6	16	34	23	119	170	122	206	192	142	115	88	47
Totals	3	6	13	10	5	5	6	16	34	23	121	170	125	207	192	143	117	88	47

Total Cases, By Age
Past 6 Weeks

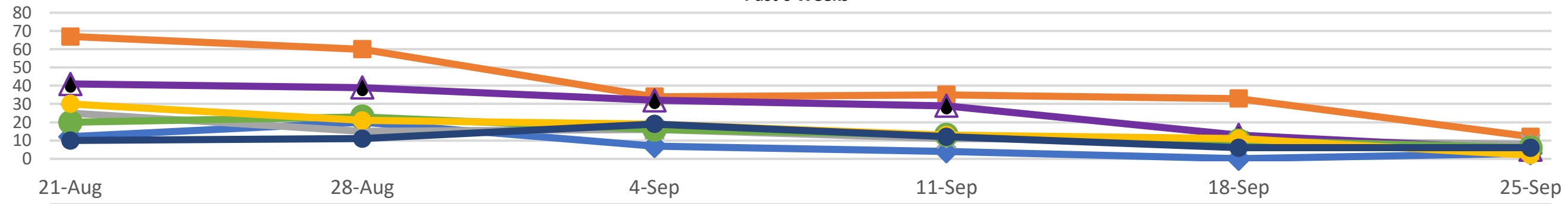

	21-Aug	28-Aug	4-Sep	11-Sep	18-Sep	25-Sep
0-4	12	20	7	4	0	3
5-17	67	60	34	35	33	12
18-24	25	15	16	11	10	8
25-39	41	39	32	29	13	5
40-49	20	23	16	13	10	6
50-64	30	21	19	13	11	2
65+	10	11	19	12	6	6

0-4 | 5-17 | 18-24 | 25-39 | 40-49 | 50-64 | 65+

Total Cases, By Race
Past 6 Weeks

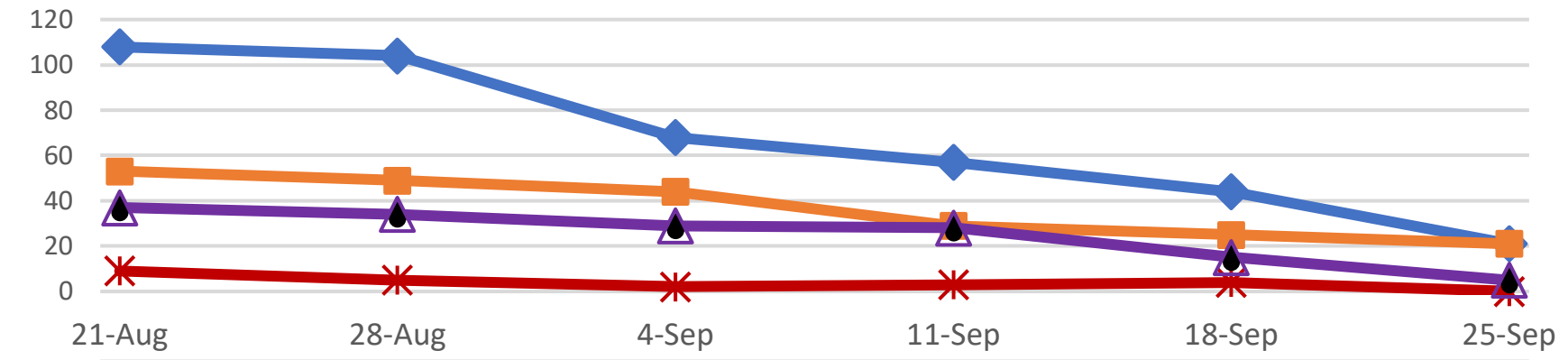

	21-Aug	28-Aug	4-Sep	11-Sep	18-Sep	25-Sep
Black	108	104	68	57	44	21
White	53	49	44	29	25	21
Other	9	5	2	3	4	0
Unknown	37	34	29	28	15	5

Black | White | Other | Unknown

9/19/2021 – 9/25/2021

# Cases via Suspected Community Transmission	47
# Cases via Outbreaks	0

Outbreak Explanation

During the week of 9/19-9/25, there were no cases/patients associated with an outbreak.

COVID-19-Like Illness (CLI) Visits
Bolivar County, Mississippi
Jan. 04, 2020 - Sept. 25, 2021

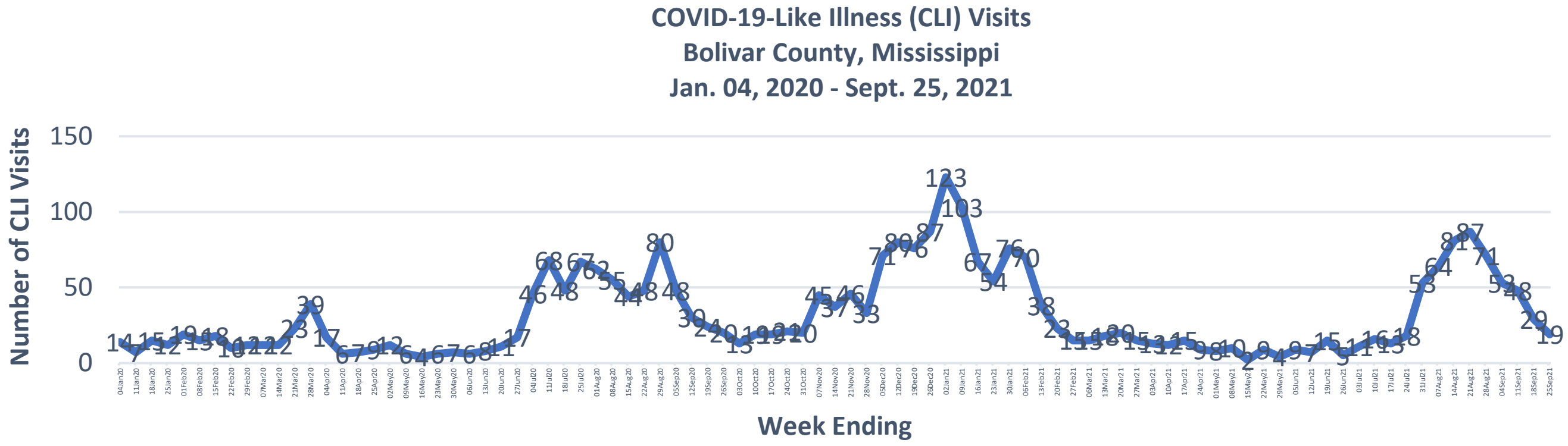

*Counties with test percent positivity <5.0% or with <20 tests in past 14 days: Green; test percent positivity 5.0%-10.0% or with <500 tests and <2000 tests/100k and >10% positivity over 14 days: Yellow; >10.0% and not meeting the criteria for "Green" or "Yellow": Red. Test positivity is rounded to the nearest tenth of a percent before classifying. Reference: Centers for Medicare and Medicaid Services

**Provisional Data: Illnesses occurring during the last two weeks may not yet have been reported and/or represented.